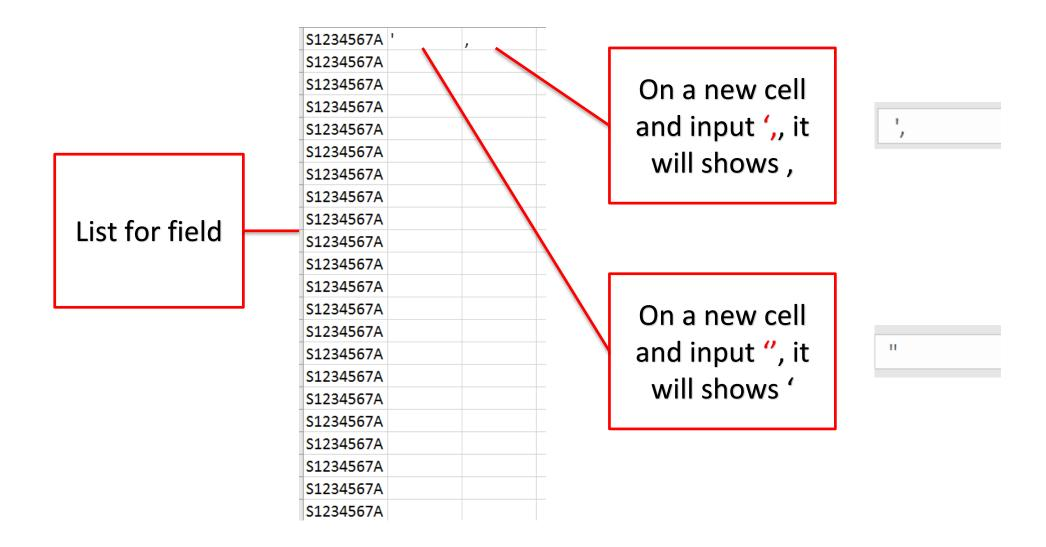
Input Lists Guide

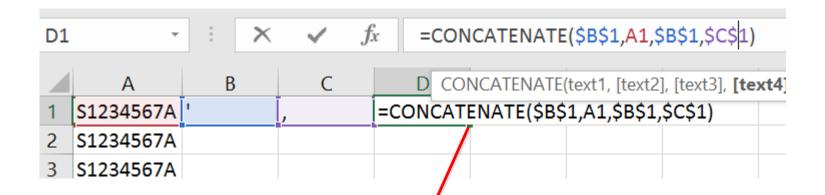


List in Excel





Concatenate format



On a new cell and input

=CONCATENATE(\$inv-comma,item,\$inv-comma,\$comma)
, it will shows the formatted item

Take note of the \$, it is required.

D1	*] : [×	· /	fx =	=CONCATENATE(\$B\$1,A1,\$B\$1,\$C\$1)			B\$1,\$C\$1)
	Α	В	С	D		E	F	G
1	S1234567A	1	,	'S123	4567A',			
2	S1234567A							
3	S1234567A							



Concatenate format

	Α	В	C	D	Е
1	S1234567A	1	,	'S1234567	Α',
2	S1234567A				
3	S1234567A				
4	S1234567A				

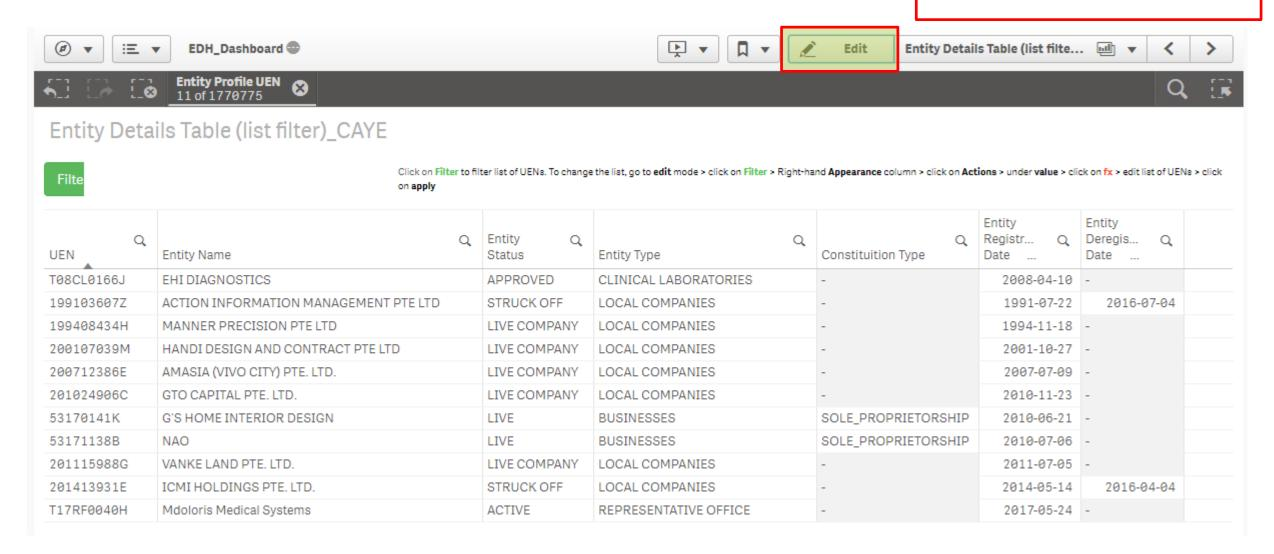
On the cell, move the mouse to bottom right hand corner to see '+'. Then, double-click it to populate all the fields

	Α	В	С	D	Е
1	S1234567A	1	,	'S1234567	Α',
2	S1234567A			'S1234567	Α',
3	S1234567A			'S1234567	Α',
4	S1234567A			'S1234567	Α',
5	S1234567A			'S1234567	Α',
6	S1234567A			'S1234567	Α',
7	S1234567A			'S1234567	Α',
8	S1234567A			'S1234567	Α',
9	S1234567A			'S1234567	Α',

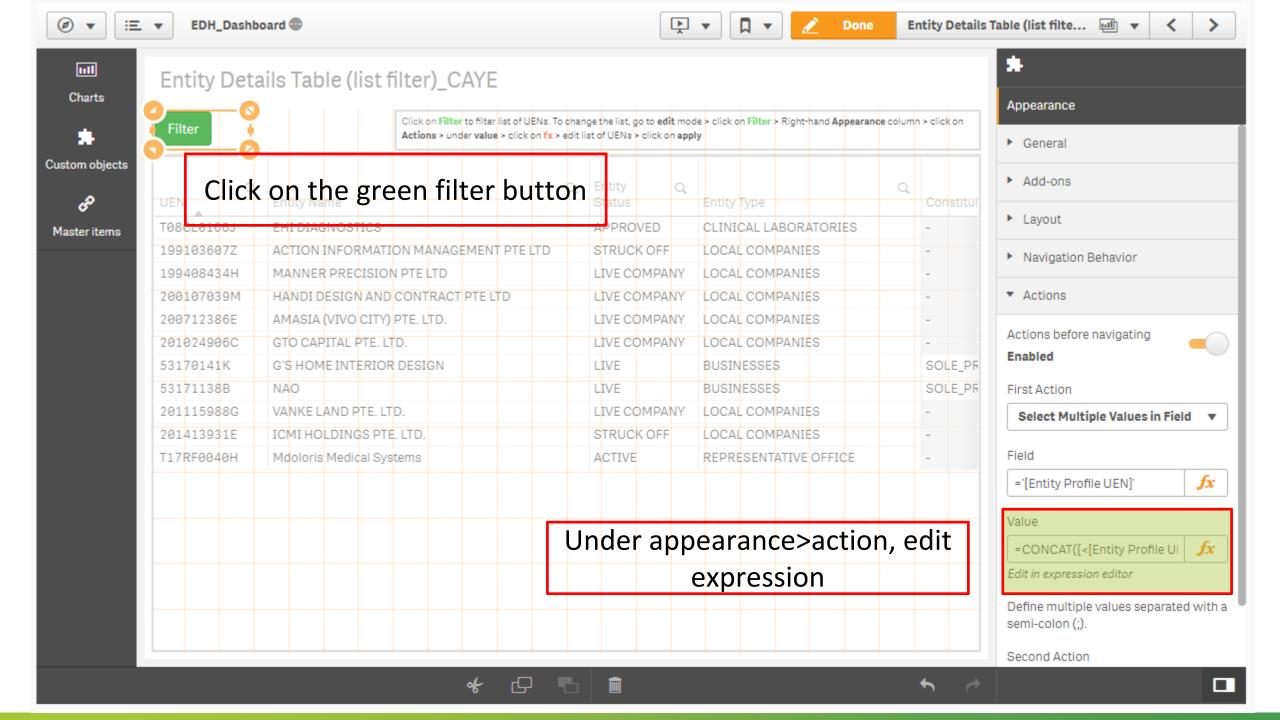


Analytics & Insights > Public Apps > Entity Table (list filter)_CAYE

Click on the edit function







Copy and pasting

	Α	В	С	D	E
1	S1234567A	1	,	'S1234567	Α',
2	S1234567A			'S1234567	Α',
3	S1234567A			'S1234567	Α',
4	S1234567A			'S1234567	Α',
5	S1234567A			'S1234567	Α',
6	S1234567A			'S1234567	Α',
7	S1234567A			'S1234567	Α',
8	S1234567A			'S1234567	Α',
9	S1234567A			'S1234567	Α'.



Copy and paste excel list into the expression formula.

Note: Remove the last,

```
Edit str Concat ({ [SetExpression] [DISTINCT] [TOTAL [< ]
     [,sort_weight Expression]])
     =CONCAT({<[Person Identification Number]={
      'S1234567A',
     'S1234567A',
      'S1234567A',
     'S1234567A',
     'S1234567A',
     'S1234567A',
     'S1234567A',
     'S1234567A',
     'S1234567A',
     'S1234567A',
     'S1234567A',
     'S1234567A',
     'S1234567A',
     'S1234567A',
     'S1234567A',
     'S1234567A',
     'S1234567A',
     'S1234567A',
     'S1234567A',
     'S1234567A'
     }>} [Person Identification Number],';')
```



Click on the green filter button to filter

